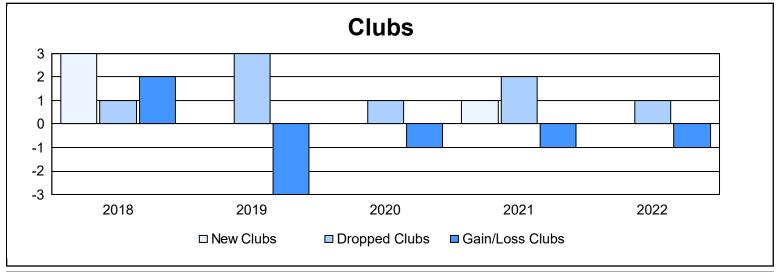
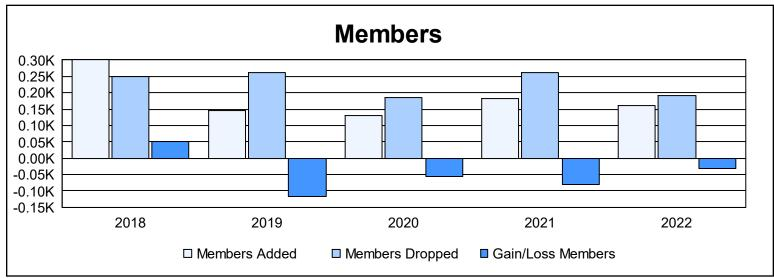
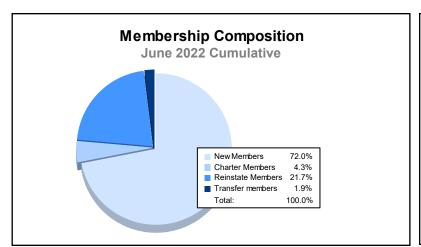
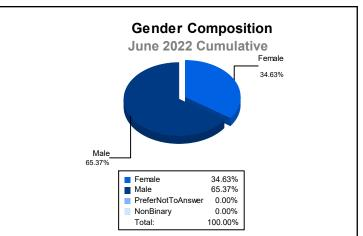
District LB 3 As of June 2022 Cumulative

Year	New Clubs	Dropped Clubs	Gain/ Loss Clubs	New Members	Charter Members	Reinstate Members	Transfer Members	Total Member Added	Total Members Dropped	Gain/ Loss Members
2017-2018	3	1	2	207	84	6	3	300	250	50
2018-2019	0	3	-3	129	6	5	5	145	262	-117
2019-2020	0	1	-1	121	3	2	3	129	185	-56
2020-2021	1	2	-1	97	33	52	0	182	263	-81
2021-2022	0	1	-1	116	7	35	3	161	192	-31
Average	1	2	-1	134	27	20	3	183	230	-47









MBR0065 Page 2 of 2 4/10/2023 8:12:12AM